

### WAYFINDING MONITORED ADDRESSABLE EMERGENCY LIGHTING SYSTEM

## **FÍREscape**®

**AS/NZS 2293** 







World class leaders in Fire Detection since 1918

Hochiki has been committed to providing and supporting quality fire detection products in Australia for more than 40 years.





**COMPANY OVERVIEW** 

Established in Japan in 1918, Hochiki is an independent, multi-national, publicly listed company with over 2,100 employees across the globe. One of the world's leading manufacturers of commercial and industrial fire detection and emergency lighting solutions, Hochiki has acquired global acceptance as the benchmark for high-integrity and long-term reliability.

Hochiki's facilities in Japan, the United States of America and Europe design and manufacture products and provide technical support suited to local standards and customer requirements. Total commitment to meeting the needs of individual national markets has reinforced the company's global reputation, resulting in Hochiki products being installed in many prestigious sites, and in over 80 countries worldwide.

# FIREscape®



#### Introduction

Efficient evacuation in an emergency can be constrained by the complex nature of buildings and its occupants.

Although emergency signage systems are widely used as a well-established means of facilitating evacuation, research demonstrates that only 38% of people 'see' conventional static emergency signage in simulated emergency situations. Conventional signage only conveys single and passive information, therefore they cannot be adapted to respond to developing evacuation situations and events.

FIREscape's Dynamic X and way-finding capability automatically determines the best path of egress based on the location identified by a building's fire detection and alarm panel and/ or other third party systems. This revolutionary system has been designed to ensure that all building occupants (self help/ assisted help) are not only directed from compromised routes but are given the best possible opportunity to escape, even if they are unfamiliar with the building layout.

#### Results

- Increase occupant awareness of viable/alternative routes and paths of egress
- ► Improve responder's situation awareness
- Reduce evacuation time by enhanced decision making process
- ▶ Reduced casualties

Research based on FSEG Greenwich Uni.

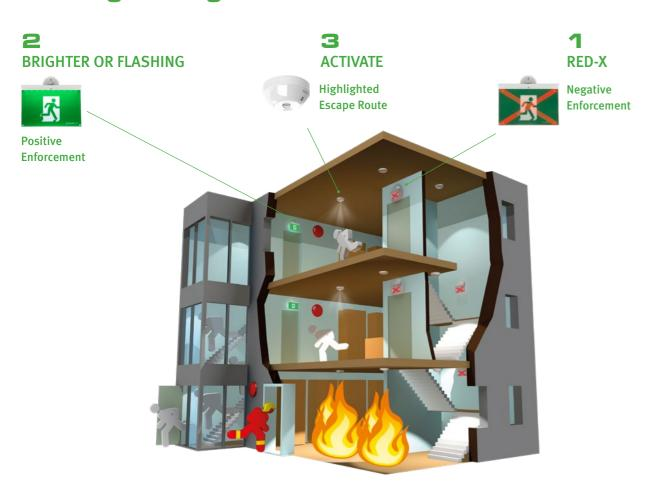
#### **Features**

- ► Complies and certified to Australian Standards AS/NZS 2293
- ► Dynamic Exit & Escape Light activation capability
- ▶ LED technology
- ▶ Self-contained lithium back-up battery
- Blade style fitting for aesthetics
- ▶ Real time monitoring, testing and automatic reporting
- ▶ Minimum 10 year luminaire and system life expectancy
- Massive savings on ongoing running/operational costs (power, testing, maintenance etc)
- Complete remote accessibility and system control (optional graphics package)
- ► Utilises Hochiki's world renowned Fire Systems
  Communications protocol
- ▶ 127 luminaires per line, 254 luminaire per panel
- ► Keypad interface, control, fault and diagnostics





## Example Application Fire engineering solution



#### **EXAMPLE OF WAYFINDING – NON COMPLIANCE**



#### **Negative enforcement**

Normally the exit sign is illuminated and carries the AS2293 symbols of a running man, door and direction arrow. In the event of a fire affecting a specific escape route, the appropriate signage is switched off and replaced by an illuminated RED 'X' symbol.



#### Positive enforcement

In the event of a fire situation, the AS2293 exit signs can be programmed to either increase brightness intensity, or flash to increase visual awareness and indicate positive paths of egress.




#### Highlighted escape route

AS2293 emergency lighting can be programmed to activate and highlight paths and routes of egress in an emergency event.

### **Example Application**

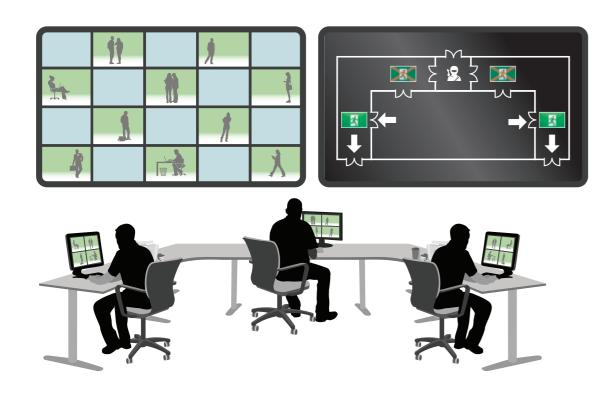
Increased visual awareness of viable paths and exits





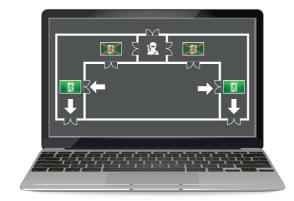


## Example Application Security (CCTV), Graphics, Manual Intervention



#### **MANUAL CONTROL**

FIREscape Emergency Escape and Dynamic Exit Lighting can be activated via manual intervention (switch) or from the system's graphics package (EL-GRAPH). Security or the building Incident Manager monitoring the evolution of an event have the ability to direct occupants to the nearest optimal evacuation route by activating the appropriate dynamic exits.



#### **DISABLED REFUGE/GUIDANCE**

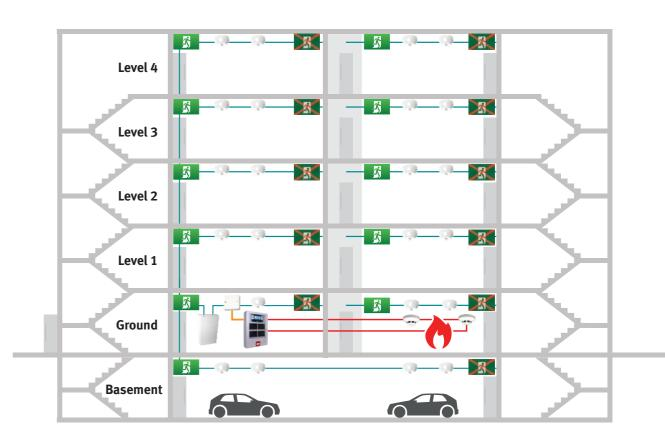
All occupants deserve a safe way into a building, and more importantly out from a building in an emergency event, including those that may have mobility disabilities in negotiating traditional egress routes.

FIREscape can provide appropriate Exit signage that directs occupants to refuge points of assisted help or accessible egress routes.

FIREscape also provides early activation of emergency escape lighting illuminating critical areas, including points of emphasis like:

- ▶ Fire assembly points
- Disabled refuge areas
- ▶ Examination / treatment rooms
- ▶ Fire evacuation stairs
- > Paths of egress
- ▶ Hazardous areas

### **Installation Example**





<sup>\*</sup> Only specific areas shown due to simplification



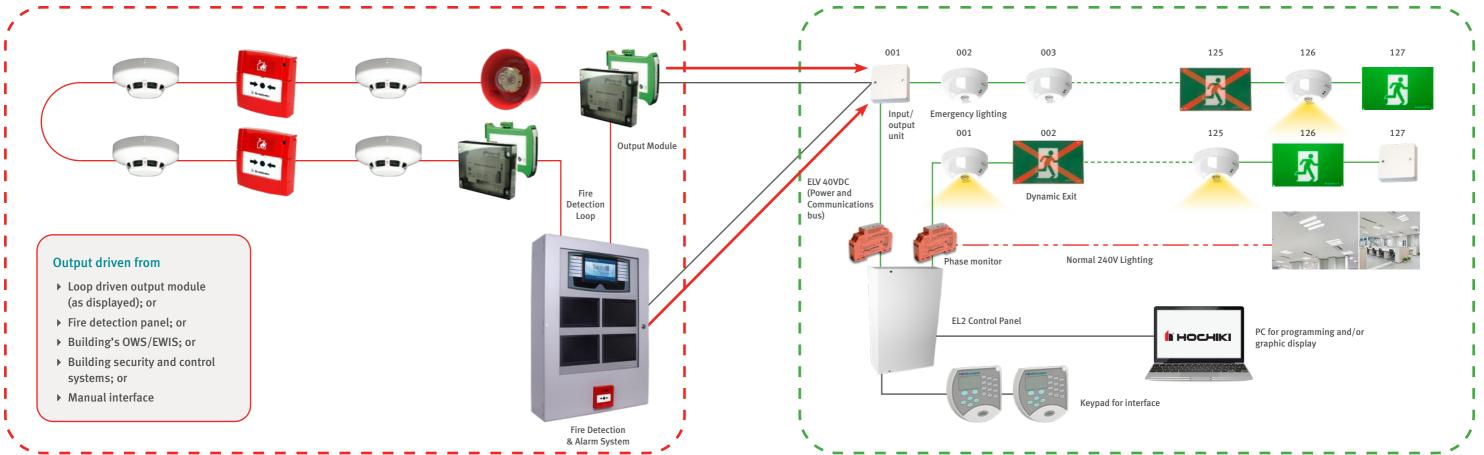


## Wayfinding System Overview Interfacing with third party system

FIRE DETECTION AND ALARM SYSTEM

#### WAYFINDING EMERGENCY LIGHTING SYSTEM

### Incident / Cause Solution / Effect



NOTE: Dynamic Exit incorporation may be specified by a fire safety engineer as part of a Fire Engineered performance-based solution to satisfy the requirements of the NCC. This fire engineered solution may result in the Dynamic Exit component now forming part of a critical life safety, and essential service measure to a buildings occupant warning and emergency evacuation procedure. With this in mind, consideration should be given to continuous monitoring of Dynamic Exits for faulty / incorrect operation that may otherwise compromise system performance much like any other critical component of a life safety system ie detectors, sounders etc. FIREscape can achieve this by providing indication either at the FDCIE, Emergency Lighting Control Panel Graphics, PC and / or Interface, Dynamic Exit Luminaire etc

- FIREscape's entire addressable system is continuously monitored (real time). This ensures system integrity by providing notification should any Dynamic X Exit signs be compromised or tampered.
- ▶ FIREscape requires one single input from the fire panel to activate any chosen number of Dynamic X Exits via "Cause & Effect" programming logic.
- Quick installation of 1 x pair 1.5mm twisted screened cable (power & data) for entire system, as opposed to power & input command potentially 5 cable system (240V Pos, Neg, Earth – Command Pos, Neg).

#### **Features**

- ► AS/NZS 2293 Compliant (normal state)
- ▶ Real time monitoring and testing of Dynamic Exit
- ▶ Recessed blade option (EL-REC24)
- ▶ Hinged to fit any surface
- ► Interface with any third party systems; fire detection, emergency evacuation building management systems
- ▶ Flexible, simple cause and effect programming activation
- Single input can activate multiple Dynamic Exit and/or Emergency Escape Luminaires
- ▶ Accommodate up to 64 different event types and scenarios
- Provide fault indication of system via FDCIE, Emergency Lighting Control Panel Keypad, Graphics, PC and/or GSM





| Туре             | Direction   | Ordering Code  | Kit Contents   | Description                                   |
|------------------|-------------|--|--|---|
|                  | Straight    |  | EL-24X-AS EL-24G-AS EL-24G-S-AS EL-24G-X-AS EL-24G-X-AS EL-BAT450-AS EL-24G-AS EL-24G-L-AS EL-24G-X-AS EL-24G-X-AS EL-24G-X-AS EL-24G-X-AS EL-24G-X-AS EL-24G-AS EL-24G-AS EL-24G-AS EL-24G-AS   | Exit sign 24M Frame – Dynamic RED-X           |
|                  | Staight     | EL-24SX-KIT  | EL-24G-AS  | Reflective worm, back plate & rivets assembly |
|                  |             |  | EL-24X-AS Exit:  EL-24G-AS Refle  EL-24G-S-AS 24m  EL-24G-X-AS 24m  EL-24G-X-AS EL-24G-X-AS Exit:  EL-24X-AS Exit:  EL-24G-AS Refle  EL-24G-AS Refle  EL-24G-AS EL-24G-X-AS 24m  EL-24G-X-AS 24m  EL-24G-X-AS Exit:  EL-24G-X-AS Exit:  EL-24G-X-AS Exit:  EL-24G-X-AS Exit:  EL-24G-AS Exit: | 24m Lens Straight                             |
|                  |             |  |  | 24m Lens – RED-X                              |
|                  |             |  |  | Battery                                       |
|                  | Left Arrow  |  |  | Exit sign 24m Frame – Dynamic RED-X           |
|                  | 40          |  |  | Reflective worm, back plate & rivets assembly |
| 24m Dynamic Exit |             | EL-24LX-KIT  | EL-24G-L-AS  | 24m Lens Left                                 |
| - RED-X          |             |  | EL-24X-AS  EL-24G-AS  EL-24G-S-AS  EL-24G-X-AS  EL-BAT450-AS  EL-24G-AS  EL-24G-L-AS  EL-24G-X-AS  EL-24G-X-AS  EL-24G-AS  EL-24G-AS  EL-24G-AS  EL-24G-AS  EL-24G-AS  | 24m Lens – RED-X                              |
|                  |             |  | EL-BAT450-AS   | Battery                                       |
|                  |             |  | EL-24X-AS  | Exit sign 24m frame – Dynamic RED-X           |
|                  | Right Arrow | EL-24G-X-AS 24m  EL-24G-X-AS Exit  EL-24G-AS Refl  EL-24G-X-AS 24m  EL-24G-X-AS 24m  EL-24G-X-AS Exit  EL-24G-X-AS Exit  EL-24G-X-AS 24m  EL-24G-AS Refl  EL-24G-AS Exit  EL-24G-AS 24m  EL-24G-AS 24m | Reflective worm, back plate & rivets assembly  |   |
|                  |             |  | EL-24G-R-AS  | 24m Lens Right                                |
|                  |             |  | EL-24G-X-AS  | 24m Lens – RED-X                              |
|                  |             |  | EL-BAT450-AS   | Battery                                       |

#### Description

An LED-based, addressable 24m viewable exit light with a flexible 'flex it' hinge solution. The exit sign operates in two states — displaying an AS2293 compliant 'running man' design to indicate that the escape route is safe to use. This will automatically switch to a red cross display, indicating that the escape route has been compromised and is not safe to use because of the presence of, for example, fire or smoke\*.

The exit sign's hinged cup contains the electronics and stand-by battery and allows the unit to attach to the standard Hochiki EL-TSB mounting base. The cup also features a bi-coloured status LED indicating charge/fault status (green for charging, red for fault).

| Specification                                  |   |  |  |
|--|---|--|--|
| Cup and bar colour                             | White and black   |  |  |
| X Lens Colour                                  | Green 'Running Man' (safe escape route) Red Cross (unsafe escape route) |  |  |
| Materials                                      | Fire resistant PC + ABS plastic (FR3010) , Plexiglass-8N (sign)         |  |  |
| Fire class                                     | UL94 V-0  |  |  |
| Viewing distance                               | 24m   |  |  |
| Operation time                                 | 3 hour + standby time   |  |  |
| Dimensions (mm)                                | 320W x 290H x 100D (inc cup)  |  |  |
| Operating Humidity                             | RH 95% non-condensing   |  |  |
| Operating Temperature                          | 0°C to +40°C  |  |  |
| Ingress Protection Rating                      | IP20 (IP66 weatherproof variant available)                              |  |  |
| Distance from wall in wall installation (mm)   | 75 (inc 8 for EL-TSB base)  |  |  |
| Drop from ceiling in ceiling installation (mm) | 295 (inc 8 for EL-TSB base)   |  |  |
| Weight including battery (g)                   | 1,023   |  |  |
| Operating voltage (max)                        | 41V   |  |  |
| F  | 1.03W (charging)  |  |  |
| Energy consumption                             | 0.82W (not charging)  |  |  |

<sup>\*</sup> Dependent of panel compatibility and correct cause and effect programming

| Туре                                  |             | Direction   | Sided  | Ordering Code |
|---------------------------------------|-------------|-------------|--------|---------------|
| 24m Intelligeht Dynamic Exit - RED- X |             | Straight    | Single | EL-24SX-KIT   |
|                                       |             | Left Arrow  | Single | EL-24LX KIT   |
|                                       |             | Right Arrow | Single | EL-24RX KIT   |
|                                       | · ·         | Straight    | Single | EL-24S KIT    |
|                                       |             | Left Arrow  | Single | EL-24L KIT    |
| 24m Exit Sign                         | Z.          |             | Double | EL-24LD KIT   |
|                                       |             |             | Single | EL-24R KIT    |
|                                       | Right Arrow | Right Arrow | Double | EL-24RD KIT   |

| Туре                   |          | Power  | Coverage   | Ordering Code |
|------------------------|----------|--------|------------|---------------|
|                        | Standard |        | Corridor   | EL-DL2 KIT    |
| Emergency Eccape Light |          | Open   | EL-DL3 KIT |               |
| Emergency Escape Light | High     | 11:-4- | Corridor   | NF89-C KIT    |
|                        |          | Open   | NF89-O KIT |               |

|                                 | e 7      | Open  | NF89-U KII    |
|---------------------------------|----------|---|---------------|
| Туре                            |          | Description   | Ordering Code |
| Step Luminaire                  |          | Addressable Step Luminaire  | EL-SL         |
| Mounting base                   | 2.0      | Test Switch Base  | EL-TSB        |
|                                 | V- 10 11 | Recess adaptor for EL-DL2 & 3   | NFW68/89-RA   |
| Recess adaptor                  | <b>□</b> | Recess adaptor for 24m Exit Sign  | EL-REC24      |
|                                 |          | Weatherproof enclosure (IP66) for 24m Exit Sign                               | EL-WPK24-AS   |
| Weatherproof housing            |          | Weatherproof Luminaire enclosure & bracket (for use with EL-DL3)              | EL-DEB        |
|                                 |          | Weatherproof Luminaire enclosure (for use with EL-DL3)                        | EL-DE         |
|                                 |          | 2 Line Control Panel for up to 254 luminaires / 270mm(w) x 345mm(h) x 90mm(d) | EL-2          |
| Control Equipment & Accessories |          | Transformer (must be used with EL-2)  | EL-35V        |
|                                 |          | Keypad Controller   | EL-KP         |
|                                 |          | Phase Monitor   | EL-PM         |
|                                 |          | Input Output Unit   | EL-1/O        |
|                                 |          | Relay Card  | EL-1RC        |
|                                 |          | Relay Card (8 separate relays)  | EL-8RC        |
|                                 |          | Lithium Ion High Power Battery  | EL-BAT2950-AS |
|                                 |          | Lithium Polymer Battery   | EL-BAT450-AS  |
|                                 |          | BESA Box Adaptor Plate  | EL-BBA1       |
|                                 |          | Battery Disconnect Card   | EL-BDC        |
| Accessories                     |          | EL-2 Panel to PC Cable  | EL-CAB        |
|                                 |          | Ceiling support   | EL-CS         |
|                                 |          | Expansion Unit  | EL-EXP        |
|                                 |          | Flap support  | EL-FS         |
|                                 |          | Graphics Software   | EL-Graph      |
|                                 |          | Installation & Maintenance Program  | EL-IMP        |
|                                 |          | RS232 Isolator  | EL-ISOL       |
|                                 |          | LAN module  | EL-LAN        |
|                                 |          | Media Convertor   | EL-MC         |
|                                 |          | Bus Controlled Power Supply   | EL-PSU        |
|                                 |          | 5 Port Ethernet Switch  | EL-SWT5       |
|                                 |          | 8 Port Ethernet Switch  | EL-SWT8       |
|                                 |          | Address Programmer  | TCH-B200      |
|                                 |          | Angled ceiling bracket.   | YZU-A         |
|                                 |          | Fixed angle wall bracket  | YZU-B         |

#### **Fire Detection**

Hochiki's Fire Detection range incorporates a variety of high performance sensors, modules and ancillary devices to increase the ease of routine maintenance and commissioning. Enhanced System Protocol (ESP) applies Hochiki's high integrity communication link to all products in the range.



#### **Wireless**

Hochiki also caters for hybrid sites with the FIREwave range which integrates wireless technology into Hochiki's Analogue hardwired system to provide maximum flexibility able to meet specific site requirements.



#### **Emergency Lighting**

Hochiki offers an Australia's first 40V, completely unique, cost effective and fully compliant emergency lighting system: FIREscape.

FIREscape is a fully self-monitored and self-testing system with a central point of control, making installation and maintenance quick and easy.



#### **Water Leak Detection**

Hochiki introduces a brand new standard in water leak detection to the Australian market – LEAKalarm, an innovative, new, fully monitored alarm and detection system providing protection from the greatest risk to buildings and managed facilities.





#### **HOCHIKI AUSTRALIA PTY LTD**

Block Y, Unit 1 Regents Park Estate, 391 Park Road, Regents Park NSW 2143

P +61 2 9738 5566 F +61 2 9743 7133 www.hochikiaustralia.com E sales@hochikiaustralia.com



#### **DISTRIBUTED BY**

#### **NSW, ACT**

Incite fire Pty Ltd
Block Y, Unit 1, Regents
Park Estate, 391 Park Road,
Regents Park NSW 2143
P 1300 INCITE (1300 462 483)
+61 2 9644 7144
F+61 2 9644 7255
E sales@incitefire.com.au

#### VIC, TAS, SA

Incite Fire Pty Ltd
Unit 120 - 45 Gilby Road,
Mt Waverley VIC 3149
P +61 3 9544 2211
F +61 3 9544 2212
E salesvic@incitefire.com.au

#### QLD, NT

Incite Fire Pty Ltd 25 Jeays Street, Bowen Hills QLD 4006 P+61 7 3252 5366 F+61 7 3252 4099 E salesqld@incitefire.com.au

#### WA

Incite Fire Pty Ltd 19 Halley Road, Balcatta WA 6021 P +61 8 9349 2972 E saleswa@incitefire.com.au